

# **Tubac Fire Board Meeting**

# February, 2021

# **Staff Report**

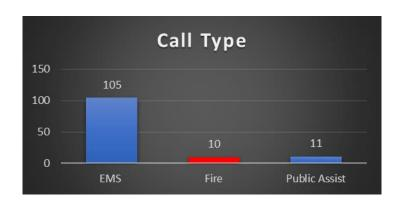
The mission of the Tubac Fire District is to create a safer environment within our community in order to increase the quality of life which our citizens may enjoy.

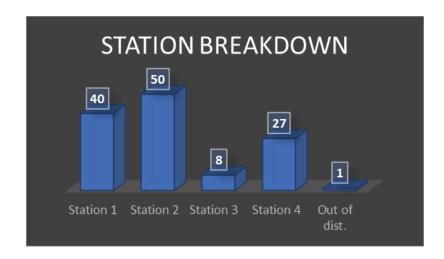
# **Operations Update**

## **Annual Data**

Calls by Month					
	2019	2020	2021		
January	100	113	126		
February	106	117			
March	116	101			
April	111	96			
May	128	117			
June	104	133			
July	126	144			
August	145	174			
September	135	141			
October	143	125			
November	132	129			
December	91	108			
Total	1437	1498	126		

#### January, 2021 Data





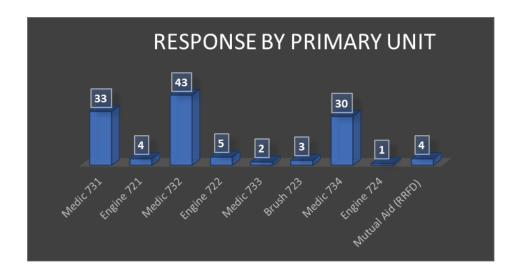
The above chart reflects unique incidents by station, not total number of unit responses. For example, for a motor vehicle accident (MVA), more than one TFD unit will respond to the call, which is tracked as one unique incident for the primary responding unit.

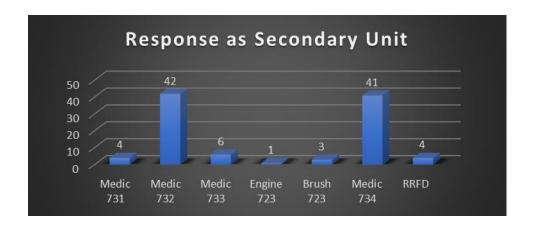
Station 1 – Average 54 unique incidents per month

Station 2 – Average 35 unique incidents per month

Station 3 – Average 13 unique incidents per month

Station 4 – Average 23 unique incidents per month





### Response Goals Report for January

86.84%

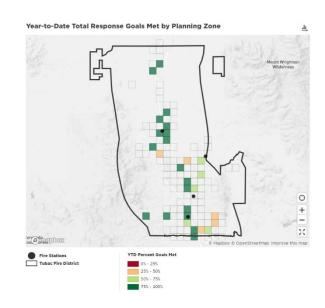
January

Total Response Goals Met

Tubac Fire District

86.84%
Year-to-Date
Total Response Goals Met
Tubac Fire District

Monthly Total Response Goals Met Breakdown by Response Category	<u>.11</u>
Tubac Fire District	% Goals Met
Turnout Time	78%
First Arriving Travel Time	89.47%
ERF Travel Time	100%
First Arriving Total Time	88.1%
ERF Total Time	100%

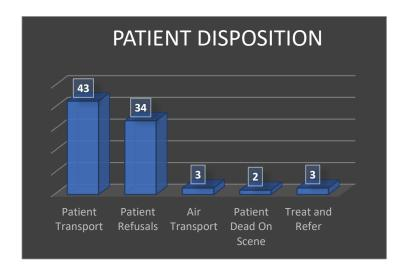


## **Response Goals**

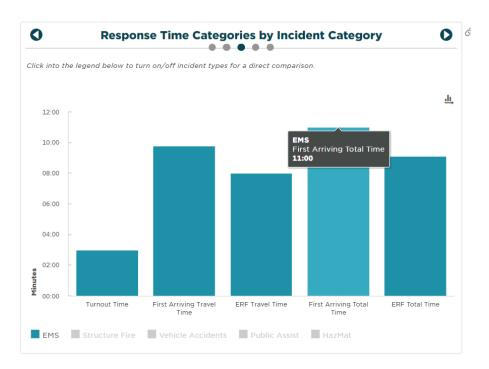
- Turnout Time = 2 minutes
- First Arrival Travel Time = 8 minutes
- ERF Travel Time = 10 minutes
- First Arrival Response Time = 10 minutes
- ERF Response Time = 12 minutes

#### **Emergency Medical Services Response**

❖ Staff reviewed EMS 911 responses for the past month.



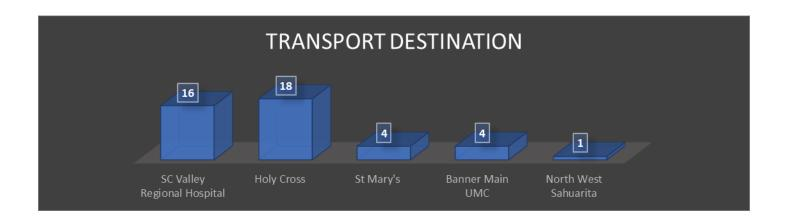
#### EMS Response Time for January



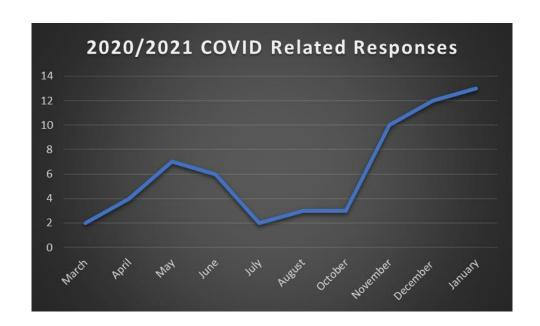
This chart indicates YTD response information for all EMS calls. TFD is responding to 90% of all EMS calls within 11:00 minutes, down from 13:28 in December, 2020.

TFD CON Response Requirement per AZDHS:

- 50% within 8 minutes
- 70% within 15 minutes



# 2020/2021 COVID Responses



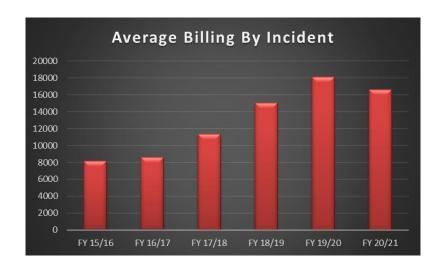
## **Wildland Update**

Updated 2/16/2021

Tubac Fire District Out of District Wildland Response - FY 20/21						
Travel Per Diem	Equip Total	Payroll Total	Fire Total	Fire Date - Month	Location	Payment Amount Received
\$0.00	\$5,784.52	\$5,430.44	\$11,214.96	7/6/2020	Sasabe	\$11,214.96
\$0.00	\$7,281.36	\$10,786.20	\$18,067.56	7/7/2020	Williams	\$18,067.56
\$0.00	\$5,433.52	\$7,037.16	\$12,470.68	7/12/2020	Sahuarita	\$12,470.68
\$0.00	\$510.00	\$259.75	\$769.75	7/15/2020	Arivaca	\$769.75
\$0.00	\$388.38	\$323.21	\$711.59	8/3/2020	Arivaca	\$711.59
\$0.00	\$3,327.52	\$5,622.74	\$8,950.26	8/7/2020	Mayer	\$8,950.26
\$0.00	\$215.04	\$1,023.63	\$1,238.67	8/17/2020	Patagonia	1238.67
\$426.00	\$588.80	\$3,335.76	\$4,350.56	8/19/2020	Globe	4350.56
\$958.50	\$1,199.36	\$7,030.71	\$9,188.57	8/23/2020	Globe	9188.57
\$691.29	\$3,187.50	\$3,254.91	\$7,133.70	8/20/2020	Sacramento, CA	7133.7
\$61.85	\$6,035.00	\$6,777.34	\$12,874.19	8/21/2020	Moccasin, CA	12874.19
\$64.15	\$13,685.00	\$14,823.86	\$28,573.01	8/25/2020	Oroville, CA	28573.01
\$0.00	\$680.00	\$794.89	\$1,474.89	8/24/2020	Rio Rico	1474.89
\$0.00	\$3,867.50	\$4,175.96	\$8,043.46	8/28/2020	Marana	8043.46
\$464.95	\$33,750.00	\$20,117.71	\$54,332.66	9/6/2020	Tollhouse, CA	54332.66
\$379.26	\$4,395.52	\$19,066.86	\$23,841.64	9/6/2020	Susanville, CA	\$23,841.64
\$903.68	\$8,627.50	\$9,842.93	\$19,374.11	9/25/2020	Cave Creek, AZ	19374.11
\$109.30	\$1,479.68	\$1,705.75	\$3,294.73	10/1/2020	Douglas, AZ	\$3,294.73
\$2,296.18	\$57,592.50	\$21,842.32	\$81,731.00	10/1/2020	Colorado Springs, CO	81731
\$1,128.19	\$12,517.12	\$17,788.74	\$31,987.60	10/16/2020	Prescott, AZ	31987.6
\$7,483.35	\$170,545.82	\$161,040.87	\$339,623.59			\$339,623.59

# Number of Out of District WL Incident Responses:

- **•** FY 15/16 = 45
- **•** FY 16/17 = 53
- **•** FY 17/18 = 40
- **•** FY 18/19 = 35
- **•** FY 19/20 = 13
- **•** FY 20/21 = 20



# **Administration Update**

# Plan/Review Prevention

Tubac Fire District Development Update						
Туре	Description	Location	Progress	Date PD		
Commercial	Church assembly	Santa Cruz County	Onsite Construction Inspections			
Commerical	Businesses near Station 2	Rio Rico	Conceptual Plan Review			
Commerical	Construction Canopy	Rio Rico	Permit Review			
Commercial	RV Resort Expansion	Amado	Under Construction			
Commercial	W. Frontage Rd. (Bemer)	Tumacacori	Under Construction			
Commercial (TI)	Tubac Rd	Tubac	Under Construction	PD \$100		
Residential	Townhomes of Tubac	Tubac	Onsite Construction Inspections	not pd		
Commercial	Store addition	Rio Rico	Construction Plan Review	not pd		
Residential	Duplex New	Rio Rico	Construction Plan Review	not pd		
Commercial	Pest Control (TI)	Amado	Construction Plan Review	not pd		
Commercial	Rio Rico Self Storage (TI)	Rio Rico	Construction Plan Review	PD \$250		
Residential	Cir Bautista (sprinkler)	Tubac	Construction Plan Review	PD \$150		
Commercial	Outside Grow Area - 2935 frontage rd	Amado	Construction Plan Review	not pd		
Residential	Townhomes of Tubac (Fire sprinklers)	Tubac	Under Construction	PD		
Residential	Ave De Garza	Rio Rico	Under Construction	PD		
Residential	Tierra Libre Ct	Tubac	Under Construction	PD \$150		
Commercial	RRHS Ag Building	Rio Rico	Construction Plan Review	PD\$250		
Commercial	RRHS lito Galindo New Building	Rio Rico	Construction Plan Review	PD\$250		
Commercial	RRHS PAC building TI	Rio Rico	Construction Plan Review	PD\$250		
Commercial	2721 E Frontage rd	Tubac	Construction Plan Review	not pd		
Commercial	7 Ave Pastor	Rio Rico	Construction Plan Review	not pd		
Residential	Lombard way 1301-1312	Tubac	Construction Plan Review	PD\$250		
Residential	17 Tierra Libre ct	Tubac	Under Construction			