**Tubac Fire Board Meeting** 



August, 2021

# **Staff Report**

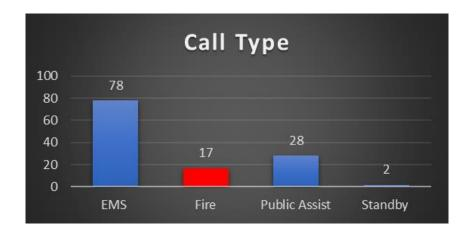
Tubac Fire District is committed to the safety of our community through the delivery of fire suppression, medical services, and public education.

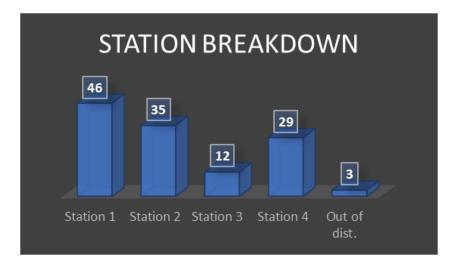
## **Operations Update**

## <u>Annual Data</u>

Calls by Month					
	2019	2020	2021		
January	100	113	126		
February	106	117	113		
March	116	101	132		
April	111	96	114		
May	128	117	137		
June	104	133	155		
July	126	144	125		
August	145	174			
September	135	141			
October	143	125			
November	132	129			
December	91	108			
Total	1437	1498	902		

## July, 2021 Data





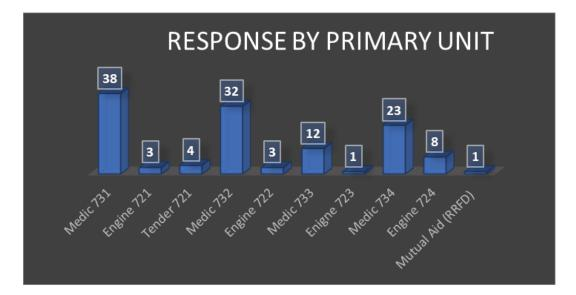
The above chart reflects unique incidents by station, not total number of unit responses. For example, for a motor vehicle accident (MVA), more than one TFD unit will respond to the call, which is tracked as one unique incident for the primary responding unit.

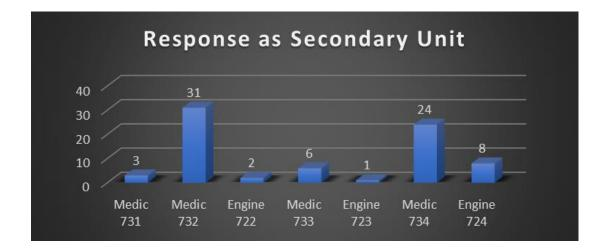
Station 1 – Average 54 unique incidents per month

Station 2 – Average 35 unique incidents per month

Station 3 – Average 13 unique incidents per month

Station 4 – Average 23 unique incidents per month





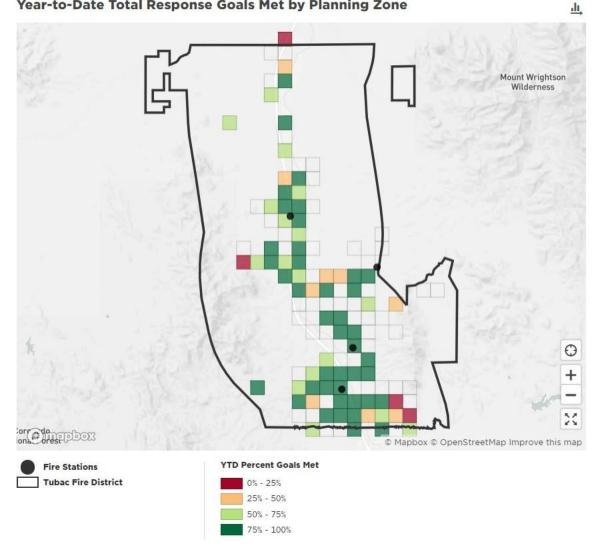
## **Response Goals Report**



Monthly Total Response Goals Met Breakdown by Response Category	
Tubac Fire District	% Goals Met
Turnout Time	85.71%
First Arriving Travel Time	86.67%
ERF Travel Time	75%
First Arriving Total Time	87.1%

ERF Total Time

75%

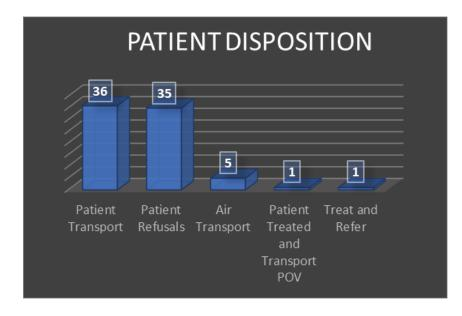


## **Response Goals**

- Turnout Time = 2 minutes •
- First Arrival Travel Time = 8 minutes •
- ERF Travel Time = 10 minutes
- First Arrival Response Time = 10 minutes •
- ERF Response Time = 12 minutes ٠

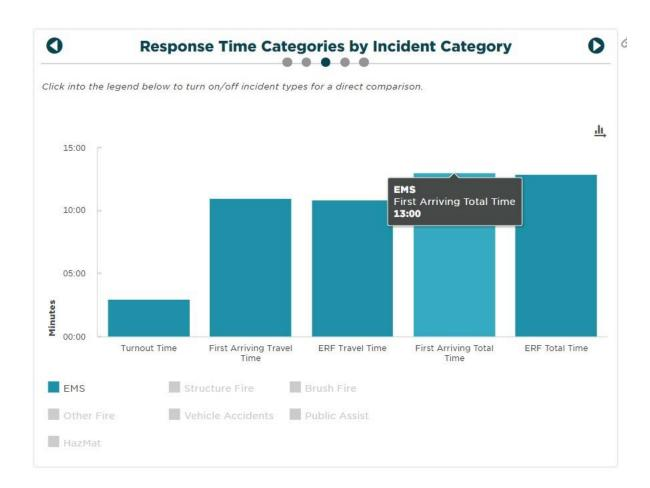
## **Emergency Medical Services Response**

Staff reviewed EMS 911 responses for the past month.





#### EMS Response Time for July



This chart indicates YTD response information for all EMS calls. TFD is responding to 90% of all EMS calls within 13:00 minutes for a fourth consecutive month.

TFD CON Response Requirement per AZDHS:

- 50% within 8 minutes
- 70% within 15 minutes

# Wildland Update

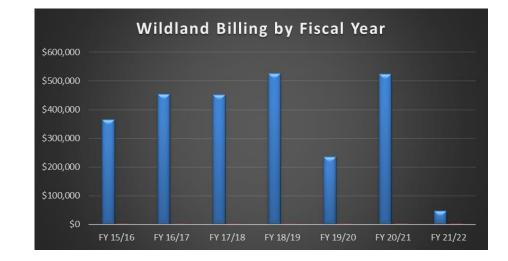
Updated 8/12/2021

Tu	Tubac Fire District Out of District Wildland Response - FY 20/21					
Travel Per Diem	Equip Total	Payroll Total	Fire Total	Fire Date - Month	Location	Payment Amount Received
\$0.00	\$5,784.52	\$5 <i>,</i> 430.44	\$11,214.96	7/6/2020	Sasabe	\$11,214.96
\$0.00	\$7,281.36	\$10,786.20	\$18,067.56	7/7/2020	Williams	\$18,067.56
\$0.00	\$5 <i>,</i> 433.52	\$7,037.16	\$12,470.68	7/12/2020	Sahuarita	\$12,470.68
\$0.00	\$510.00	\$259.75	\$769.75	7/15/2020	Arivaca	\$769.75
\$0.00	\$388.38	\$323.21	\$711.59	8/3/2020	Arivaca	\$711.59
\$0.00	\$3,327.52	\$5,622.74	\$8,950.26	8/7/2020	Mayer	\$8,950.26
\$0.00	\$215.04	\$1,023.63	\$1,238.67	8/17/2020	Patagonia	\$1,238.67
\$426.00	\$588.80	\$3,335.76	\$4,350.56	8/19/2020	Globe	\$4 <i>,</i> 350.56
\$958.50	\$1,199.36	\$7,030.71	\$9,188.57	8/23/2020	Globe	\$9,188.57
\$691.29	\$3,187.50	\$3,254.91	\$7,133.70		Sacramento, CA	\$7,133.70
\$61.85	\$6,035.00	\$6,777.34	\$12,874.19	8/21/2020	Moccasin, CA	\$12,874.19
\$64.15	\$13,685.00	\$14,823.86	\$28,573.01	8/25/2020	Oroville, CA	\$28,573.01
\$0.00	\$680.00	\$794.89	\$1,474.89	8/24/2020		\$1,474.89
\$0.00	\$3,867.50	\$4,175.96	\$8,043.46	8/28/2020		\$8,043.46
\$464.95	\$33,750.00	\$20,117.71	\$54,332.66		Tollhouse, CA	\$54,332.66
\$379.26	\$4,395.52	\$19,066.86	\$23,841.64		Susanville, CA	\$23,841.64
\$903.68	\$8,627.50	\$9,842.93	\$19,374.11		Cave Creek, AZ	\$19,374.11
\$109.30	\$1,479.68	\$1,705.75	\$3,294.73		Douglas, AZ	\$3,294.73
\$2,296.18	\$57,592.50	\$21,842.32	\$81,731.00		Colorado Springs, CO	\$81,731.00
\$1,681.74	\$12,517.12	\$17,788.74	\$31,987.60		Prescott, AZ	\$31,987.60
\$0.00	\$297.50	\$165.75	\$463.25		Elephant Head, AZ	\$463.25
\$0.00	\$1,360.00	\$880.95	\$2,240.95		Arivaca, AZ	\$2,240.95
\$0.00	\$510.00	\$312.58	\$822.58		Green Valley, AZ	\$822.58
\$0.00	\$2,167.50	\$2,604.06	\$4,771.56		Toro Fire	\$4,771.56
\$3,560.18	\$3,305.60	\$17,581.09	\$24,446.87		Phoenix, AZ	\$24,446.87
\$857.91	\$5,696.96	\$6,788.03	\$13,342.90		Safford, AZ	\$13,342.90
\$479.64	\$6,450.64	\$6,809.21	\$13,739.49		Kingman, AZ	\$13,739.49
\$20.02	\$3,936.88	\$4,248.83	\$8,205.73		Warsaw Fire	\$8,149.40
\$0.00	\$1,020.00	\$336.65	\$1,356.65	5/20/2021		\$1,342.03
\$0.00	\$2,109.20	\$2,540.66	\$4,649.86		Douglas, AZ	\$4,649.86
\$0.00	\$6,425.78	\$7,398.70	\$13,824.48		White River	\$13,824.48
\$0.00	\$2,402.16	\$2,609.29	\$5,011.45	5/23/2021		\$5,011.45
\$0.00	\$4,199.84	\$4,781.63	\$8,981.47	6/3/2021		\$9,154.54
\$587.99	\$18,691.04	\$28,151.57	\$47,430.60		Telegraph	\$48,353.08
\$0.00	\$0.00	\$1,696.08	\$1,696.08	6/12/2021		\$1,696.08
\$0.00	\$0.00	\$597.28	\$597.28		2021 AZ-CNF Support	\$597.28
\$0.00	\$0.00	\$759.13	\$759.13	6/16/2021		\$759.13
\$0.00	\$765.00	\$819.31	\$1,584.31	6/18/2021	-	
\$0.00	\$7,012.50	\$5,456.67	\$12,469.17	6/20/2021		\$12,384.17
\$73.53	\$8,238.80	\$9,332.32	\$17,644.65	6/21/2021		\$17,644.65
\$13,616.17	\$245,420.22	\$265,370.95	\$524,407.34	-,,		\$523,017.34

Τι	Tubac Fire District Out of District Wildland Response - FY 21/22					
Travel Per Diem	Equip Total	Payroll Total	Fire Total	Fire Date - Month	Location	Payment Amount Received
\$0.00	\$807.50	\$681.10	\$1,488.60	7/14/2021	Oakhurst, CA	
\$7,088.75	\$18,445.00	\$20,609.81	\$46,143.56	7/14/2021	Oakhurst, CA	
\$7,088.75	\$19,252.50	\$21,290.91	\$47,632.16			0

#### **Out of District WL Incident Responses:**

- ✤ FY 15/16 = 45
- ✤ FY 16/17 = 53
- ✤ FY 17/18 = 40
- ✤ FY 18/19 = 35
- ✤ FY 19/20 = 13
- ✤ FY 20/21 = 40
- ✤ FY 21/22 = 2
- FY 21/22 = 2





# Administration Update

Prevention - Plan/Review

Tubac Fire District Development Update					
Туре	Description	Location	Progress	Date PD	
Commercial	Church assembly	Santa Cruz County	Onsite Construction Inspections		
Commerical	Businesses near Station 2	Rio Rico	Conceptual Plan Review		
Commerical	Construction Canopy	Rio Rico	Permit Review		
Commercial	RV Resort Expansion	Amado	Under Construction		
Commercial	W. Frontage Rd. (Bemer)	Tumacacori	Under Construction		
Commercial (TI)	Tubac Rd	Tubac	Under Construction	PD \$100	
Residential	Townhomes of Tubac	Tubac	Onsite Construction Inspections	not pd	
Commercial	Store addition	Rio Rico	Construction Plan Review	not pd	
Residential	Duplex New	Rio Rico	Construction Plan Review	not pd	
Commercial	Pest Control (TI)	Amado	Construction Plan Review	not pd	
Commercial	Rio Rico Self Storage (TI)	Rio Rico	Construction Plan Review	PD \$250	
Residential	Cir Bautista (sprinkler)	Tubac	Construction Plan Review	PD \$150	
Commercial	Outside Grow Area - 2935 frontage rd	Amado	Construction Plan Review	not pd	
Residential	Townhomes of Tubac (Fire sprinklers)	Tubac	Under Construction	PD	
Residential	Ave De Garza	Rio Rico	Under Construction	PD	
Residential	Tierra Libre Ct	Tubac	Under Construction	PD \$150	
Commercial	RRHS Ag Building	Rio Rico	Construction Plan Review	PD\$250	
Commercial	RRHS lito Galindo New Building	Rio Rico	Construction Plan Review	PD\$250	
Commercial	RRHS PAC building TI	Rio Rico	Construction Plan Review	PD\$250	
Commercial	2721 E Frontage rd	Tubac	Construction Plan Review	not pd	
Commercial	7 Ave Pastor	Rio Rico	Construction Plan Review	not pd	
Residential	Lombard way 1301-1312	Tubac	Construction Plan Review	PD\$250	
Residential	410 Camino Del Patio	Rio Rico	Permit Review	PD\$150	
Residential	345 Camino Josephina	Rio Rico	Permit Review	PD \$150	
Residential	114 Vaquero Vista	Tubac	Project Complete	PD\$150	
Residential	2289 Circulo de Anza	Tubac	Permit Review	not paid	
Commercial	1283-B W frontage Rd	Rio Rico	Construction Plan Review	PD \$250	
Residential	433 Gorrion Ct.	Rio Rico	Construction Plan Review	PD\$150	
Residential	736 Arnold Ct.	Rio Rico	Construction Plan Review	PD\$150	
Residential	541 Valdez ct	Rio Rico	Construction Plan Review	PD\$150	
Residential	41 Charro Ct	Rio Rico	Construction Plan Review	PD\$150	
Residential	30 Tierra Libre Ct	Tubac	Construction Plan Review	not pd	
Residential	1501 Golden Gateway	Tubac	Construction Plan Review	PD\$150	
Commercial	2731 E Frontage Rd	Amado	Construction Plan Review	not pd	