

Tubac Fire Board Meeting

October, 2021

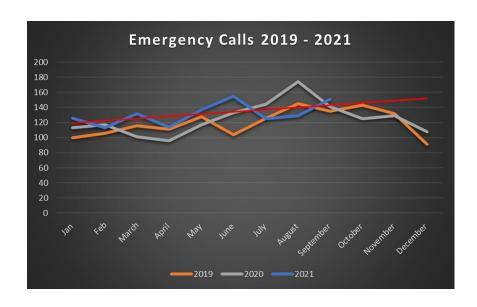
Staff Report

Tubac Fire District is committed to the safety of our community through the delivery of fire suppression, medical services, and public education.

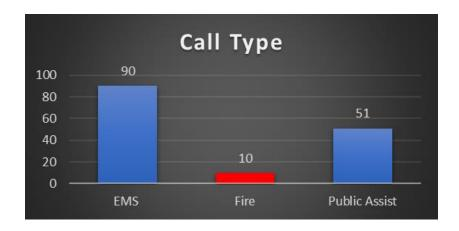
Operations Update

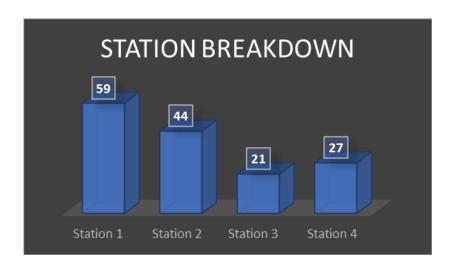
Annual Data

Calls by Month					
	2019	2020	2021		
January	100	113	126		
February	106	117	113		
March	116	101	132		
April	111	96	114		
May	128	117	137		
June	104	133	155		
July	126	144	125		
August	145	174	129		
September	135	141	151		
October	143	125			
November	132	129			
December	91	108			
Total	1437	1498	1182		
Monthly Average	120	125	131		



September, 2021 Data





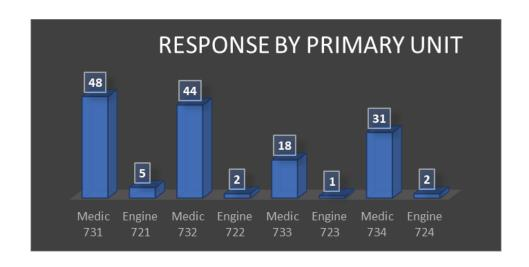
The above chart reflects unique incidents by station, not total number of unit responses. For example, for a motor vehicle accident (MVA), more than one TFD unit will respond to the call, which is tracked as one unique incident for the primary responding unit.

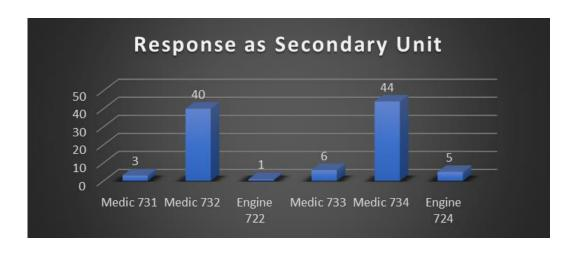
Station 1 – Average 54 unique incidents per month

Station 2 – Average 35 unique incidents per month

Station 3 – Average 13 unique incidents per month

Station 4 – Average 23 unique incidents per month





Response Goals Report

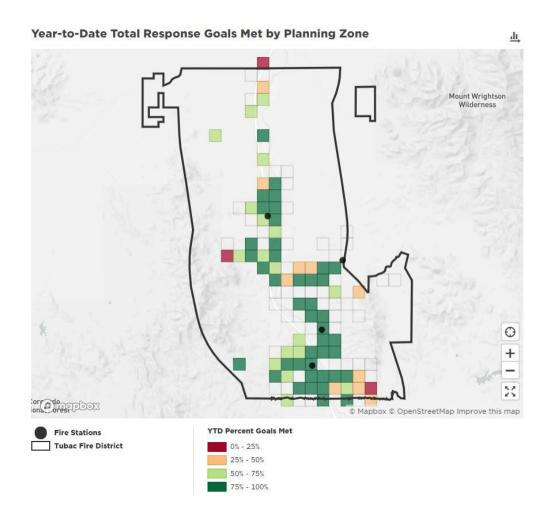
83.08%
September
Total Response Goals Met
Tubac Fire District

81.51%
Year-to-Date
Total Response Goals Met
Tubac Fire District

Monthly Total Response Goals Met Breakdown by Response Category	
Tubac Fire District	% Goals Met
Turnout Time	81.4%
First Arriving Travel Time	85.29%
ERF Travel Time	85.71%
First Arriving Total Time	81.58%
ERF Total Time	87.5%

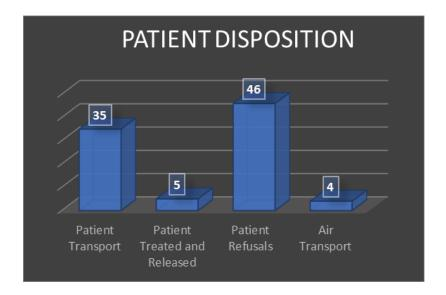
Response Goals

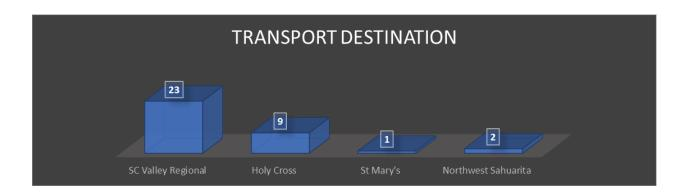
- Turnout Time = 2 minutes
- First Arrival Travel Time = 8 minutes
- ERF Travel Time = 10 minutes
- First Arrival Response Time = 10 minutes
- ERF Response Time = 12 minutes



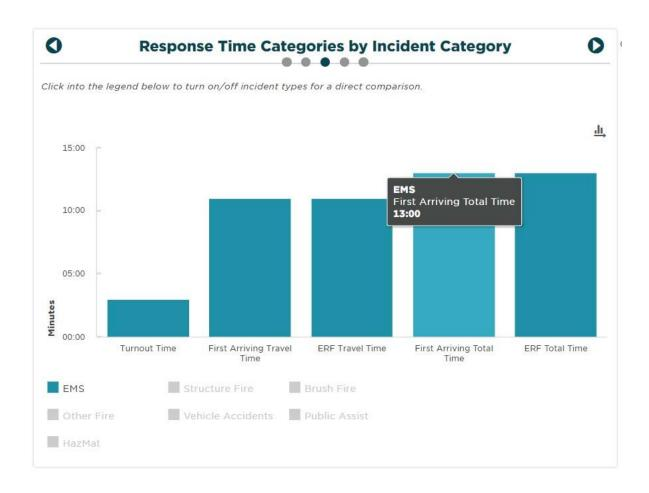
Emergency Medical Services Response

❖ Staff reviewed EMS 911 responses for the past month.





EMS Response Time for September



This chart indicates YTD response information for all EMS calls. TFD is responding to 90% of all EMS calls within 13:00 minutes, exceeding our response time requirements for the CON.

TFD CON Response Requirement per AZDHS:

- 50% within 8 minutes
- 70% within 15 minutes

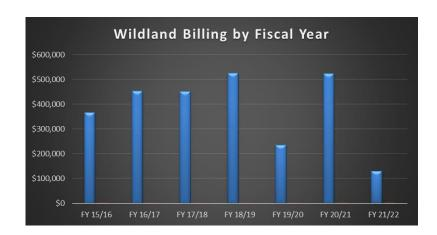
Wildland Update

Updated 10/21/2021

Tubac Fire District Out of District Wildland Response - FY 21/22						
Travel Per Diem	Equip Total	Payroll Total	Fire Total	Fire Date - Month	Location	Payment Amount Received
\$0.00	\$807.50	\$681.10	\$1,488.60	7/14/2021	Oakhurst, CA	\$1,488.60
\$7,088.75	\$18,445.00	\$20,609.81	\$46,143.56	7/14/2021	Oakhurst, CA	\$46,143.56
\$310.14	\$5,484.32	\$3,295.79	\$9,090.25	8/4/2021	Denton, MT	\$9,286.51
\$1,156.51	\$26,520.00	\$16,382.99	\$44,059.50	8/8/2021	St. Regis, MT	\$44,059.50
\$1,106.82	\$15,215.00	\$9,389.29	\$25,711.11	8/28/2021	Greenville, CA	\$25,711.11
\$53.97	\$2,337.50	\$1,262.94	\$3,654.41	10/10/2021	Pena Blanca Lake, AZ	
\$9,716.19	\$68,809.32	\$51,621.92	\$130,147.43			\$126,689.28

Out of District WL Incident Responses:

- **•** FY 15/16 = 45
- **•** FY 16/17 = 53
- **•** FY 17/18 = 40
- **•** FY 18/19 = 35
- **•** FY 19/20 = 13
- **•** FY 20/21 = 40
- **•** FY 21/22 = 6





Administration Update

Prevention - Plan/Review

Tubac Fire District Development Update						
Туре	Description	Location	Progress	Date PD		
Commercial	Church assembly	Santa Cruz County	Onsite Construction Inspections			
Commerical	Businesses near Station 2	Rio Rico	Conceptual Plan Review			
Commerical	Construction Canopy	Rio Rico	Permit Review			
Commercial	RV Resort Expansion	Amado	Under Construction			
Commercial	W. Frontage Rd. (Bemer)	Tumacacori	Under Construction			
Commercial (TI)	Tubac Rd	Tubac	Under Construction	PD \$100		
Residential	Townhomes of Tubac	Tubac	Onsite Construction Inspections	not pd		
Commercial	Store addition	Rio Rico	Construction Plan Review	not pd		
Residential	Duplex New	Rio Rico	Construction Plan Review	not pd		
Commercial	Pest Control (TI)	Amado	Construction Plan Review	not pd		
Commercial	Rio Rico Self Storage (TI)	Rio Rico	Construction Plan Review	PD \$250		
Residential	Cir Bautista (sprinkler)	Tubac	Construction Plan Review	PD \$150		
Commercial	Outside Grow Area - 2935 frontage rd	Amado	Construction Plan Review	not pd		
Residential	Townhomes of Tubac (Fire sprinklers)	Tubac	Under Construction	PD		
Residential	Ave De Garza	Rio Rico	Under Construction	PD		
Residential	Tierra Libre Ct	Tubac	Under Construction	PD \$150		
Commercial	RRHS Ag Building	Rio Rico	Construction Plan Review	PD\$250		
Commercial	RRHS lito Galindo New Building	Rio Rico	Construction Plan Review	PD\$250		
Commercial	RRHS PAC building TI	Rio Rico	Construction Plan Review	PD\$250		
Commercial	2721 E Frontage rd	Tubac	Construction Plan Review	not pd		
Commercial	7 Ave Pastor	Rio Rico	Construction Plan Review	not pd		
Residential	Lombard way 1301-1312	Tubac	Construction Plan Review	PD\$250		
Residential	410 Camino Del Patio	Rio Rico	Permit Review	PD\$150		
Residential	345 Camino Josephina	Rio Rico	Permit Review	PD \$150		
Residential	2289 Circulo de Anza	Tubac	Permit Review	not paid		
Commercial	1283-B W frontage Rd	Rio Rico	Construction Plan Review	PD \$250		
Residential	433 Gorrion Ct.	Rio Rico	Construction Plan Review	PD\$150		
Residential	736 Arnold Ct.	Rio Rico	Construction Plan Review	PD\$150		
Residential	541 Valdez ct	Rio Rico	Construction Plan Review	PD\$150		
Residential	41 Charro Ct	Rio Rico	Construction Plan Review	PD\$150		
Residential	30 Tierra Libre Ct	Tubac	Construction Plan Review	not pd		
Residential	1501 Golden Gateway	Tubac	Construction Plan Review	PD\$150		
Commercial	2731 E Frontage Rd	Amado	Construction Plan Review	not pd		
Residential	463 Via Lechuza	Rio Rico	Construction Plan Review	PD\$150		
Residential	481 Villa Barra	Rio Rico	Construction Plan Review	PD\$150		
Residential	546 Valdez ct.	Rio Rico	Permit Review			
Residential	1221 camino Gilberto	Rio Rico	Permit Review			